Supplementary material for LHCb-PAPER-2012-048

We show in Figs. 1, 2 and 3 several plots comparing the b-baryon mass measurements presented in LHCb-PAPER-2012-048 with previous experimental determinations.

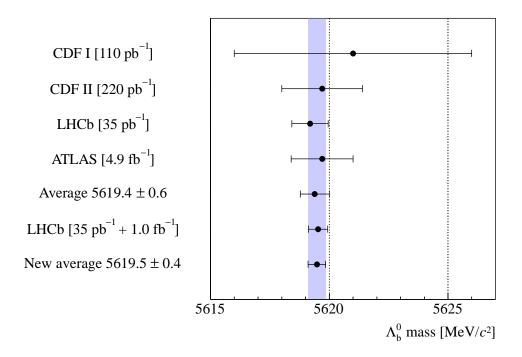


Figure 1: Measurements of the Λ_b^0 mass. The new average is performed using the PDG prescription.

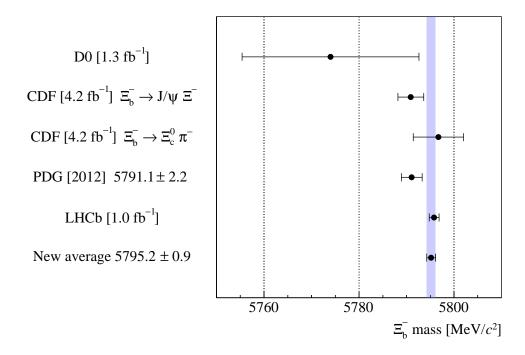


Figure 2: Measurements of the Ξ_b^- mass. The new average is performed using the PDG prescription.

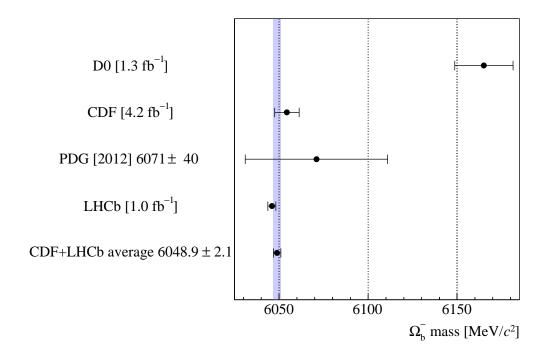


Figure 3: Measurements of the Ω_b^- mass. The CDF + LHCb average is performed using the PDG prescription.